The world leader in serving science

Quick Reference Guide

Ordering bulk probes via Thermo Fisher Punchout



Step One

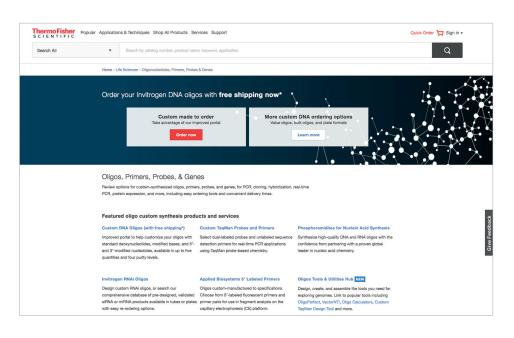
From the landing page of the
Thermo Fisher punchout, navigate to
Applied Biosystems Custom
TaqMan Probes

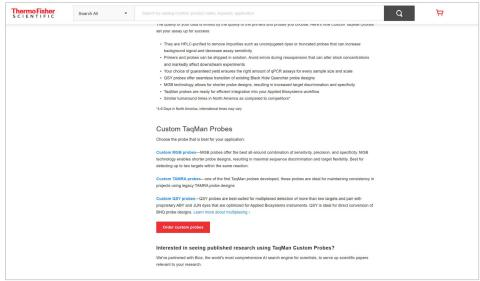
Step Two

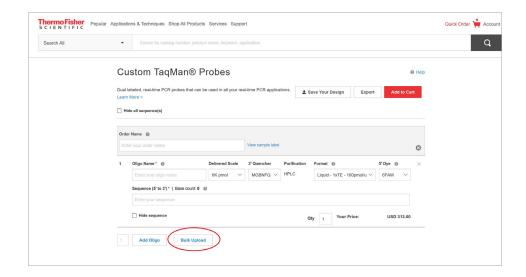
On the following screen titled Custom Primers & TaqMan Probes, scroll down the page and click on the **Order custom probes** button

Step Three

On the following screen, select **Bulk Upload**



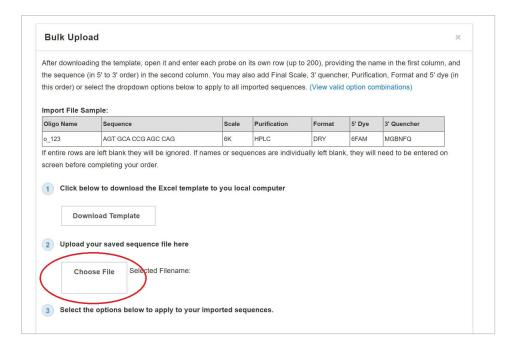




Step Four

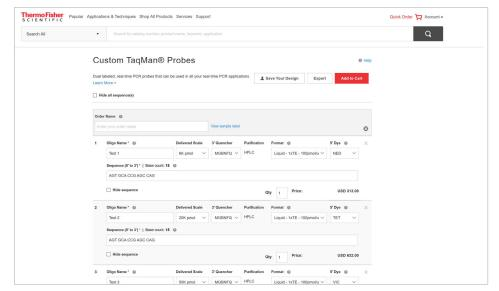
Click on the Choose File button

Click here to download the bulk upload file



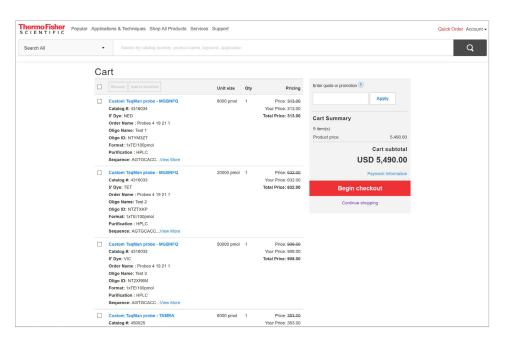
Step Five

Click Add To Cart



Step Six

Click on **Begin Checkout** button to begin checkout process



Step Seven

Click on Continue to Review

