APPLICATION NOTE

## End-user evaluation of 30 L and 300 L HyPerforma Single-Use Fermentors and scale-down model

#### Summary

In moving processes from bench to pilot and ultimately production fermentors, it is critical to have a reliable scaledown model. The purpose of a scale-down model is to demonstrate at the benchtop level what can be achieved in production-scale fermentors. Scale-down models can vary depending on the media, strain, and process conditions. In this case, a customer wanted a scale-down model of the Thermo Scientific<sup>™</sup> HyPerforma<sup>™</sup> Single-Use Fermentor (S.U.F.) in order to establish what fermentation processes could be scaled into the S.U.F., in particular for the production of plasmid DNA. The 300 L S.U.F. exceeded the customer's expectations. The customer anticipated that the test process using *E. coli* with high oxygen consumption would reach a final OD of ~80 and the HyPerforma S.U.F. exceeded expectations by reaching an OD of 147.

This application also was a successful demonstration of media preparation through culture harvest, using a jacketed 50 L Thermo Scientific<sup>™</sup> HyPerforma<sup>™</sup> Single-Use Mixer (S.U.M.) (60 L working volume and heated to 67°C), 200 L Thermo Scientific<sup>™</sup> HyPerforma<sup>™</sup> DS 300 Single-Use Mixer (S.U.M.), Thermo Scientific<sup>™</sup> Powdertainer<sup>™</sup> BioProcess Container (BPC) system, 2 L–50 L Thermo Scientific<sup>™</sup> 2D Labtainer<sup>™</sup> BPC systems, pre-irradiated filters, sterile funnel BPC, seed BPC, 30 L and 300 L HyPerforma S.U.F.s, and Thermo Scientific<sup>™</sup> CentriPAK<sup>™</sup> harvest BPCs.

After evaluating additional leading single-use fermentors from two other suppliers, the customer purchased the Thermo Scientific 300 L HyPerforma S.U.F..

#### Purpose

To evaluate the 300 L HyPerforma S.U.F. for GMP plasmid production process using a customer's standard evaluation procedure and test strain.

#### Procedure

The *E. coli* culture was maintained at  $37^{\circ}C \pm 0.1$ , pH 7 ± 0.05, maximum pressure of 0.55 psi, and a minimum dissolved oxygen (DO) of 30%. DO control cascaded at 200–375 rpm, 200–500 slpm air, and 0–400 slpm of oxygen as needed to maintain the minimum set point of 30% DO.

After scaling up the model procedure to the 300 L S.U.F., the power-to-volume input,  $k_{L}a$ , and gassing rates were scaled down into the 1 L glass fermentors. The same original procedure was then followed but using the scaled-down power-to-volume input,  $k_{L}a$ , and gassing rates for S.U.F. comparison. The scale-down model could then be used for estimating performance with all production strains for this customer.

The procedure was then repeated with the 30 L S.U.F. and showed scalability within the HyPerforma product line.



*E. coli* cells were collected with the Sorvall BIOS 16 centrifuge using CentriPAK BPC singles with quick connect at 5,373 x g for 15 minutes in 15 L batches. The 30 L S.U.F. was harvested as closed system in two batches using CentriPAK manifolds. The 300 L S.U.F. was harvested within 3 hours using two BIOS 16 centrifuges and CentriPAK singles filled to about 1.87 L each.

During this feasibility study, the off-gas analyses of the cultures were compared. It was noticed that the off-gas trend was comparable. The off-gas analyzer sample line to each S.U.F. can be placed inside the exhaust filter exit cavity or connected to a small sterile filter connected to the S.U.F.'s filter chamber.

#### **Equipment and supplies**

#### Strain:

• HMS174(DE3)

#### Chemicals:

- Base
- Acid
- Antifoam C8840 (New London Chemicals)
- 60 L nitrogen source, 30% w/v feed solution
- 50 L carbon source, 50% w/v feed solution
- Batch medium

#### **Bioreactor setup**

The S.U.F. systems were set up according to the user guide and controlled by Thermo Scientific<sup>™</sup> TruBio<sup>™</sup> Software, powered by powered by the DeltaV<sup>™</sup> Distributed Control Platform from Emerson, utilizing the Thermo Scientific<sup>™</sup> TruFluor DO single-use sensors and Hamilton or Mettler Toledo single-use pH sensors. Operating parameters are listed in Table 2.

#### Bioreactor inoculum, cultivation, and scale-up

The inoculum was cultured in an incubator at 37°C, 250 rpm, 1 inch arc, and for 16 hr.

#### Table 1. Equipment and materials.

Description	Cat. No.	
30 L S.U.F. Hardware	S.U.F.0030.AAA.BAAABB0C00	
30 L S.U.F. BPC	SH3B11722.01	
300 L S.U.F. Hardware	S.U.F.0300.AAA.DAAABB0C00	
300 L S.U.F. BPC	SH3B11861.01	
100 L S.U.M., jacketed	SUM0100.9002	
with touchscreen console	Somo 100.0002	
200 L plastic drum	SH30959.03	
Drum dolly	SH30958.01	
Nalgene <sup>™</sup> polyethylene 5 gal tank liner	11100-0005	
Nalgene cylindrical 5 gal tank	43050-0005	
1.5 L funnel	SH3B14865.01	
PowderFill or funnel stand	129752	
HQ incubator shaker	11-676-235	
Seed BPC	SH3B9830.01	
(3 L working volume)		
Seed BPC clip	122554	
0.5, 1, 2, 5, 10, and 50 L Labtainer BioProcess Container (BPCs)	SH30712.0102 and SH30963.0103	
Powdertainer BPCs	SH30737.01 and SH30737.02	
HyPerforma <sup>™</sup> G3 Controllers	NA	
Prima™ BT off-gas analyzer	NC1256292	
Bios 16 Sorvall	2 x L85007685	
Bioprocessing Centrifuge		
CentriPAK BPC Adapter	4 x 75003873	
2 L bucket liner	4 x 75003873	
CentriPAK BPC 6 x	2 x 75003880	
1.7 L harvest manifold	2 X I JUUJOOU	
CentriPAK BPC Single with	14 x 75003891	
Quick connect		

#### Table 2. 30 L and 300 L S.U.F. operating conditions.

Parameter	30 L	300 L
Initial volume	24 L	240 L
Final volume	~30 L	~300 L
Temperature	37°C	37°C
рН	$7.0 \pm 0.05$	$7.0 \pm 0.05$
Agitation	300-600 RPM	200–375 RPM
DO setpoint	30%	30%
DO cascade	Cascade RPM, air, then supplement oxygen	Cascade RPM, air, then supplement oxygen
Gas flow	3–60 standard liter per min (slpm)	30–500 slpm
Antifoam	3 mL, more as foam detected	30 mL initially, more as foam detected

# thermo scientific

#### **Results**

The standard procedure for expression in *E. coli* model was used for technical transfer to the S.U.F. The culture conditions in the 300 L S.U.F. are seen in Figure 1, showing feasibility of plasmid production in the 300 L S.U.F. as per the customer's standard procedure. The customer stopped the feed in 300 L S.U.F. to be able to harvest right away, where in the 30 L the feed ran out hence the 30 L reached a higher density.

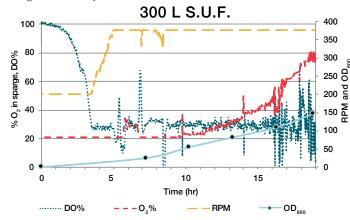


Figure 1. Data from 300 L S.U.F. (n = 1) after one trial scale-up following customer's procedure. The process in the HyPerforma S.U.F. reached an OD of 147 by 19 hr. Samples showed a wet cell weight (WCW) of 167 g/L was achieved.

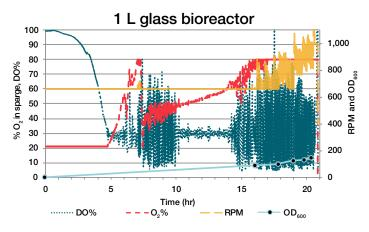


Figure 2. Data from 1 L glass vessel (n = 1) used as a working-volume model for the scale-up procedure. The WCW was 170 g/L for the final samples, same as that achieved in the 300 L S.U.F.

The power-to-volume inputs was calculated for reproducing the conditions from a 300 L S.U.F. to the customer's 1 L benchtop glass fermentors. The same original procedure was then followed, but using the scaled-down power-to-volume input,  $k_La$ , and gassing rates. Culture conditions of one of the two scale-down 1 L fermentors are shown in Figure 2. The procedure was then scaled to the 30 L S.U.F. (Figure 3).

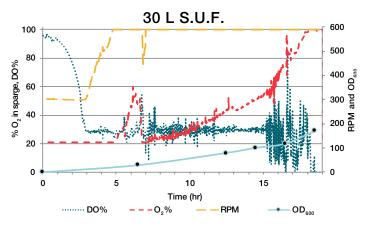


Figure 3. Data from 30 L S.U.F. (n = 1)—second scale-up following customer's procedure. In the 30 L S.U.F., an OD of 170 was reached in our offline measurements. The WCW was 221 g/L.

#### Conclusion

The HyPerforma 300 L S.U.F. exceeded the customer's expectations and reached a WCW of 167 g/L before feed was stopped. It was determined that the 300 L and 30 L S.U.F.s are adequate for production following the procedures for most of the customer's strains.

#### Authors

- 1. Jason Brown, Process Development Engineer, Research and Development, Thermo Fisher Scientific
- 2. Nephi Jones, Senior Manager, Research and Development, Thermo Fisher Scientific



### Find out more at thermofisher.com/suf

For Research Use or Further Manufacturing. Not for diagnostic use or direct administration into humans or animals. © 2020-2021 Thermo Fisher Scientific Inc. All rights reserved. All trademarks are the property of Thermo Fisher Scientific and its subsidiaries unless otherwise specified. DeltaV is a trademark of Emerson. COL011281 0121